

ALARA from a Regulatory Perspective

January 9, 2018

David Garmon Health Physicist Radiation Protection and Consequence Branch Division of Risk Assessment Office of Nuclear Reactor Regulation United States Nuclear Regulatory Commission

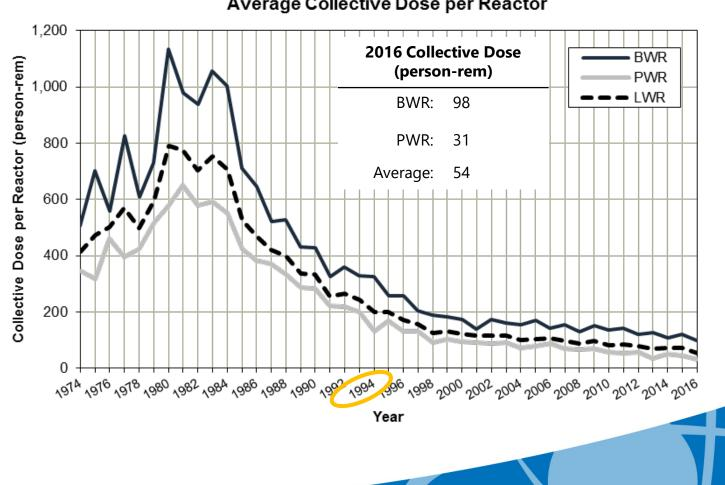
Regulatory Framework



- Licensees shall use, to the extent practical, procedures and engineering controls... to achieve occupational doses that are ALARA (10 CFR 20.1101)
- For occupational ALARA programs...
 - Compliance is judged on whether the licensee has incorporated measures to track and if necessary to reduce exposures not whether exposures represent absolute minimum (56 FR 23360, May 21, 1991)
- NRC oversight is performance-based and risk-informed
 - What is "Reasonably Achievable"?
 - Collective dose is factored into evaluation of occupational ALARA programs under the Reactor Oversight Process (ROP)

U.S. Commercial LWR Collective Dose 1974 – 2016

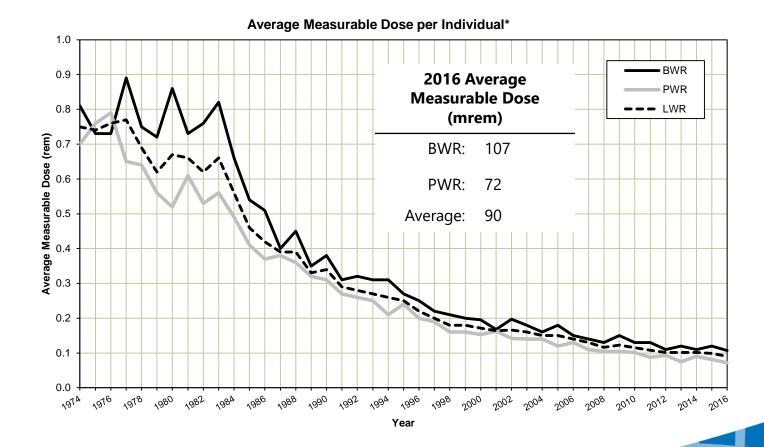




Average Collective Dose per Reactor

Average Measurable Dose per Worker 1974 – 2016

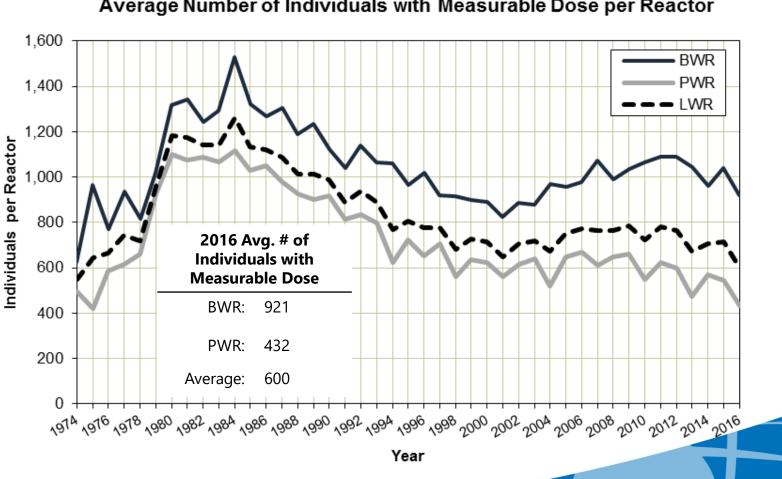




* Not adjusted for transient workers.

Average Number of Workers with Measurable Dose 1974 – 2016





Average Number of Individuals with Measurable Dose per Reactor

Slide 5 of 13

Oversight of Occupational ALARA



- ALARA Planning is an Inspectable Area under the ROP
- Inspection Procedure 71124.02 (revised Jan. 2018)
 - Radiological Work Planning
 - Verification of Dose Estimates
 - Implementation of ALARA Work Controls
 - Radiation Worker Performance
 - Problem Identification and Resolution
- Industrywide data is used to develop plant-specific, three year averages for collective dose and to develop dose quartiles
 - Guides planning of inspection efforts
 - Used in assessment of inspection finding significance

ALARA Inspections

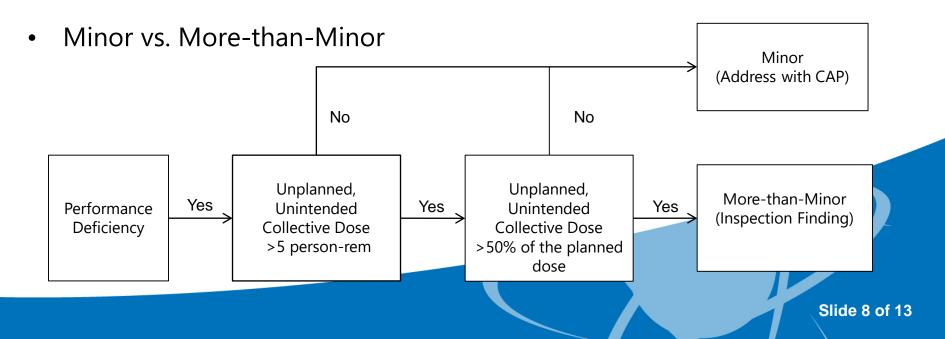


- Inspection effort generally determined by licensee quartile standing
 - Also consider scope of radiological work and trends
 - IP 71124.02 (revised Jan. 2018) biennial hours range from 32 to 60 (average 46)
 - Licensees in lowest dose [highest dose] quartile should get the minimum [maximum] inspection effort
 - Licensees in middle two quartiles should get 46 hours (adjusted for effectiveness of ALARA and source-term-reduction efforts)
- Plant-specific, three year average is used to assess significance of ALARA Findings

ALARA Issue Screening



- ALARA Findings: More-than-Minor, performance deficiencies that concern *unplanned*, *unintended occupational collective dose resulting from a deficiency in ALARA planning or work control* (IMC 0609 App C)
- Performance Deficiency: Failure to meet a requirement or self-imposed standard where the cause was reasonably within the licensee's ability to foresee and correct; and thus prevent (IMC 0612)



ALARA Significance Determination Process



- If plant-specific, three year average is ≤ threshold, significance of ALARA finding is assessed to be Green (IMC 0609)
 - Boiling Water Reactor: 240 person-rem
 - Pressurized Water Reactor: 135 person-rem
- If plant-specific, three year average is > threshold, consider the magnitude of the issue and collective dose associated with recent issues
 - Magnitude of issue: Did actual dose exceed 25 person-rem?
 - No, then a Green finding
 - Yes, then a White finding
 - Consider recent issues: Were there more than 4 occurrences where actual dose > 5 person-rem and > 50% above dose estimate?
 - No, then a Green finding
 - Yes, then a White finding

Slide 9 of 13

Boiling Water Reactor Quartiles



| BWR Quartiles | Plant | Three Year Collective TEDE per Reactor Year 2014-2016 (person-rem) |
|--------------------------|--------|--|
| 1 st Quartile | Тор | 50 |
| | Bottom | 72 |
| 2 nd Quartile | Тор | 78 |
| | Bottom | 110 |
| 3 rd Quartile | Тор | 110 |
| | Bottom | 133 |
| 4 th Quartile | Тор | 142 |
| | Bottom | 201 (IMC 0609 threshold is 240) |
| Average per Reactor-Year | | 110 |

Slide 10 of 13

Pressurized Water Reactor Quartiles



| PWR Quartiles | Plant | Three Year Collective TEDE per Reactor Year 2014-2016 (person-rem) |
|--------------------------|--------|--|
| 1 st Quartile | Тор | 20 |
| | Bottom | 30 |
| 2 nd Quartile | Тор | 30 |
| | Bottom | 38 |
| 3 rd Quartile | Тор | 39 |
| | Bottom | 46 |
| 4 th Quartile | Тор | 47 |
| | Bottom | 241 (IMC 0609 threshold is 135) |
| Average per Reactor-Year | | 42 |

Slide 11 of 13

How to Give us Feedback



- Inspectors
- Conferences
- Reactor Oversight Process Monthly Public Meeting
- Write a Letter
 - Raise an Issue
 - Request a Meeting
- Public Comment Periods on Published Documents



Questions and Discussion

david.garmon@nrc.gov (301) 415 - 3512

Slide 13 of 13



Regulatory Panel

